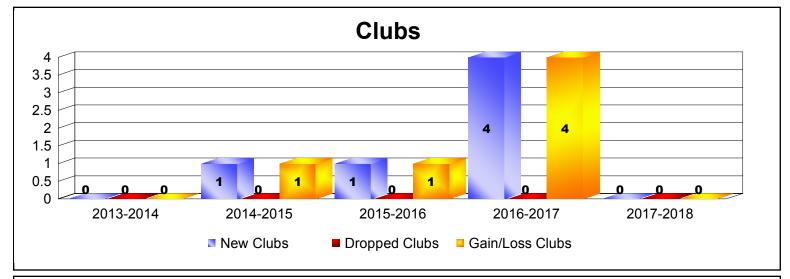
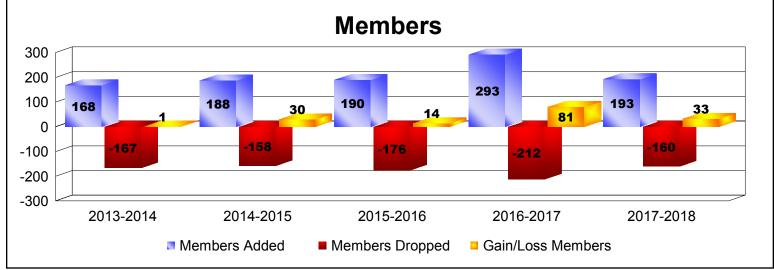
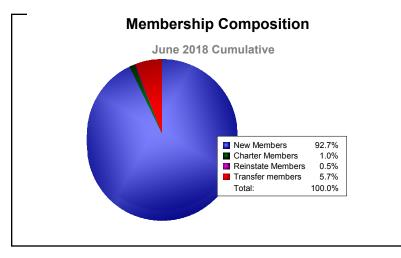
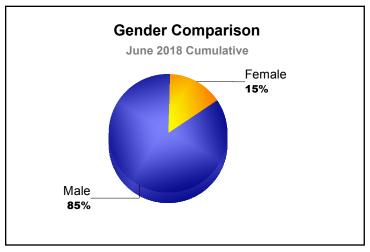
District 111MN As of June 2018 Cumulative

Year	New Clubs	Dropped Clubs	Gain/ Loss Clubs	New Members	Charter Members	Reinstate Members	Transfer Members	Total Member Added	Total Members Dropped	Gain/ Loss Members
2013-2014	0	0	0	155	0	5	8	168	-167	1
2014-2015	1	0	1	146	27	0	15	188	-158	30
2015-2016	1	0	1	161	23	1	5	190	-176	14
2016-2017	4	0	4	194	86	2	11	293	-212	81
2017-2018	0	0	0	179	2	1	11	193	-160	33
Average	1	0	1	167	28	2	10	206	-175	32









MBR0065 Page 1 of 1 8/27/2018 9:22:34AM